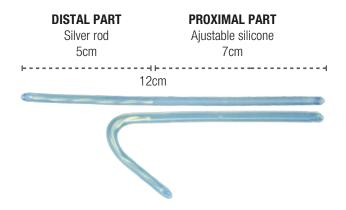


ZSI 100 D4 MANUAL



I. ZSI 100 D4 DESCRIPTION AND ADVANTAGES



A pair of rod made of silicone with silver cable. Length 12 cm that can be reduced to 5 cm. Diameter 4 mm.

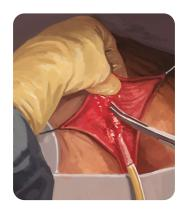
ZSI 100 D4 ADVANTAGES

- Easy to implant.
- Makes the voiding standing easier.
- Avoid metoidioplasty narrowing post surgery.

II. PROCEDURE



1- Patient in lithotomy position. Expose the corpus cavernosus of the clitoris.



2- Perform an inciscion in the corpus cavernous. Perform a funnel.



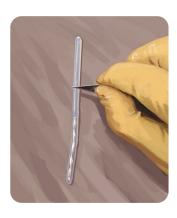
3- Dilate the proximal corpus cavernous with dilators from 2 to 5mm.



4- Dilate the distal corpus cavernous with Hegar dilators from 2 to 5 mm.



5- Measure the length of the corpus cavernous.



6- Cut the implant ZSI 100 D4 to the correct length.



7- Place the implant ZSI 100 D4 into antibiotics.



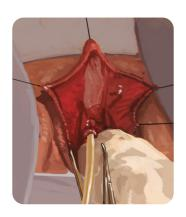
8- Inject antibiotics in corpus cavernous and introduce the ZSI 100 D4.



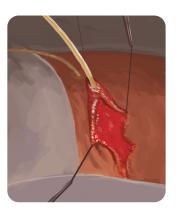
9- Place the cable of the ZSI 100 D4 into the distal part of the corpus cavernous for metoidioplasty to be malleable.



10- Suture the incision.



11- Perforn the urethra.



12- Close the metoidioplasty.



13- Make the scrotum.



14- Suture the scrotum.



15- Final result after metoidioplasty construction.